

Sanjay Dhawan | Chief Executive Officer Rich Yerganian | Vice President of Investor Relations



### **Disclaimers**

Statements in this presentation regarding Cerence's future performance and management's future expectations, beliefs, goals, plans or prospects constitute forward-looking statements within the meaning of the "safe harbor" provisions of the Private Securities Litigation Reform Act of 1995. Any statements that are not statements of historical fact (including statements containing the words "believes," "plans," "anticipates," "expects," "intends" or "estimates" or similar expressions) should also be considered to be forward-looking statements. There are a number of important factors that could cause actual results or events to differ materially from those indicated by such forward-looking statements, including but not limited to: the impacts of the COVID-19 pandemic on our business and financial performance; adverse conditions in the automotive industry or the global economy more generally; the highly competitive and rapidly changing market in which we operate; our strategy to increase cloud services and fluctuations in our operating results; the impact of escalating pricing pressures from our customers; our failure to win, renew or implement service contracts; the loss of business from any of our largest customers; transition difficulties with our first senior management team; the inability to recruit and retain qualified personnel; cybersecurity and data privacy incidents; economic, political, regulatory, foreign exchange, labor and other risks of international operations; unforeseen tax liabilities; failure to protect our intellectual property or allegations of infringement; defects in our software products; the inability to respond to changes in technology; interruptions in the supply or maintenance of our third-party hardware, software, services or data; our ability to control our operating expenses and the impact on our business of reducing planned expenditures; the inability to obtain replacement financing for our existing indebtedness on favorable terms or at all; and the other factors described in our Ann

This presentation also includes certain financial measures that are not calculated in accordance with U.S. generally accepted accounting principles, or GAAP. These non-GAAP financial measures are in addition to, and not as a substitute for or superior to, measures of financial performance prepared in accordance with GAAP. There are a number of limitations related to the use of these non-GAAP financial measures versus their nearest GAAP equivalents. We have provided a reconciliation of non-GAAP measures to the most directly comparable GAAP measures in the Appendix. This presentation should be read in conjunction with our filings with the SEC.

Information contained in this presentation concerning our industry and the markets in which Cerence operates is based on information from various sources. In presenting this information, we have also made assumptions based on such data and other similar sources, and on our knowledge of, and in our experience to date in, the markets for Cerence. This information involves a number of assumptions and limitations, and you are cautioned not to give undue weight to such estimates. The industry in which we operate is subject to a high degree of uncertainty and risk due to a variety of factors, which could cause results to differ materially from those expressed in the estimates made by independent parties and by us.

This presentation does not constitute an offer to sell or a solicitation of an offer to buy the securities described herein, nor shall there be any sale of these securities in any state or jurisdiction in which such offer, solicitation or sale would be unlawful prior to registration or qualification under the securities laws of such jurisdiction. The notes and shares of common stock issuable on conversion of the notes, if any, have not been and will not be registered under the Securities Act of 1933, as amended, or the Securities Act, or any state securities laws, and, unless so registered, may not be offered or sold in the United States except pursuant to an exemption from, or transaction not subject to, the registration requirements of the Securities Act and applicable state laws. Any purchaser of such securities will be deemed to have made certain representations and acknowledgments, including, without limitation, that the purchaser is a "qualified institutional buyer" as defined in Rule 144A under the Securities Act.

cerence.





## Vision

A safer, more enjoyable journey for everyone

## Mission

Empower an automotive ecosystem with digital platform solutions for connected and autonomous vehicles



## A Strong Heritage and Fresh Voice for the Industry



**20+**Years of industry expertise and leadership



325M
Cars on the road
worldwide with Cerence



1550+

R&D and services professionals dedicated to innovation





70+
Global languages
and dialects supported



65+
Global automotive customers and partners

### **Cerence Investment Highlights**

- 1 Provider of Key Human-Machine-Interface Software Products Enabling the Consumer's Digital Life in the Automobile
  - Market leading platform used by customers to build virtual assistants
  - Driven by innovative technology: ASR, NLU, Voice Biometrics, Multi-modality
- 2 Global Leader in AI and Voice-Powered Assistants Across All Automotive OEMs
  - Customers include all major automobile manufacturers or their tier-1 suppliers worldwide
  - High touch "OEM Solutions" business model, trusted advisor to OEMs
- 3 Strong Strategic Position
  - "Designed In" solutions that are strategically important for the automotive industry
  - Cognitive arbitration: virtual assistant interoperability
  - Scale and language coverage

4 Business Model Supported by Broad Secular Trends and Increasing Penetration

- **(5)** Compelling Financial Profile
  - Visibility: ~\$1.4B backlog (as of 9/30/19 not including H1'20A bookings)
  - Momentum: \$533M bookings in H1'20A highest in history
  - High growth & profitability

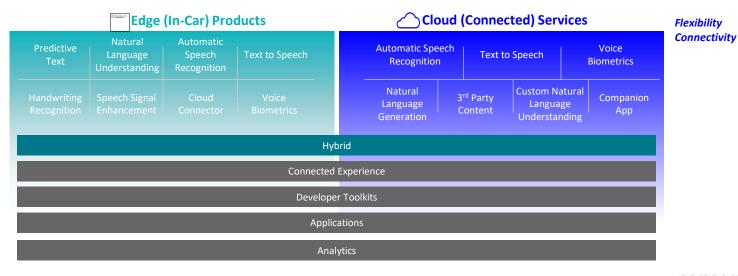
cerence:

## Provider of Key Human-Machine-Interface Software Products Enabling the Consumer's Digital Life in the Car

Premier provider of Al-powered assistants and innovations for connected and autonomous vehicles

- Cerence's Market Leading Platform: used by customers to build virtual assistants that can communicate, find information and take action
- Cerence's platform is comprised of award winning technologies: speech recognition, NLU, speech signal enhancement, much more
- Hybrid Edge / Connected architecture

Performance Reliability Efficiency Security Tight Integration



cerence.

## 2 Global Leader in Al and Voice-Powered Assistants Across All Automotive OEMs

• Customers include all major automobile manufacturers ("OEMs") or their tier 1 suppliers worldwide, including BMW, Daimler, FCA Group, Ford, Geely, GM, Renault-Nissan, SAIC, Toyota, Volkswagen Group, Aptiv, Bosch, Continental, DENSO TEN and Harman























- High-touch OEM solutions, unique to customers and their brands
- OEM maintains control of data
- Tight integration into vehicles; future platform pull-through and global language support
- Cognitive arbitration supports multiple voice assistants through an OEM-branded interface
- Increase value per vehicle through future collaborative innovation model







SEAT





Mahindra







CHRYSLER

















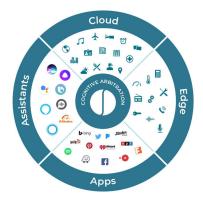




## 3 Strong Strategic Position

### **Competitive Advantages**

- "Designed In" solutions
- High-Touch "OEM Solutions" business model
- Trusted and independent advisor to OEMs
- Pioneer in NLU, AI and Deep Learning innovation
- Broadest language and dialect coverage
- Cognitive Arbitration seamless interoperability with multiple 3rd party virtual assistants



### **Coexistence with Large Technology Companies**

- **Cognitive arbitration** supports interoperability through consistent OEM-branded interface
- Open, neutral platform
- Cerence Edge Superiority
- Deep, singular focus on the automotive market















### **Competition versus Niche Market Participants**

- Superior technology: benchmark results
- Significant scale
- Far-reaching, global team
- **Broad portfolio of compatible** languages

SoundHound Inc.

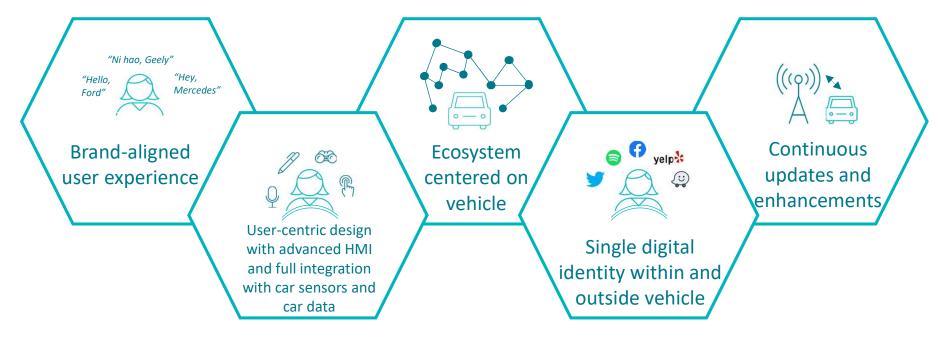








Business Model Supported by <u>Broad Secular Trends</u> and Increasing Penetration





# Business Model Supported by Broad Secular Trends and Increasing Penetration

## Increasing Market Penetration of Edge (In-Car) A.I. Products

- + Automated driving technologies are linked to the growth of edge innovations within the vehicle
- + Increased focus on limiting distracted driving and convenience of controlling the infotainment system
- + Expansion of solutions from premium to entry level

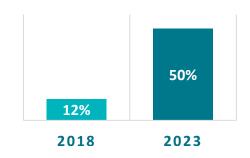
% of Global Vehicles with Edge Al Products<sup>1</sup>



## Increasing Market Penetration of Cloud (Connected) Services

- + Cloud-based, connected technology is increasingly necessary as users want vehicles to act like rolling smartphones
- + Drivers depend on vehicles for range of information including directions, internet radio, restaurant recommendations, weather, etc.
- + Expansion of solutions from premium to entry level

% of Global Vehicles with Designed-in Connected Services<sup>1</sup>



10 © 2020 Cerence Inc.

(1) Source: Management estimates



## 5 Compelling Financial Profile







- Expanding revenue base with innovative new offerings
- Broad base of industry-leading customers





### **Excellent Long-Term Revenue Visibility**

- ~\$1.4B backlog (as of 9/30/19)1
- Strong bookings of \$533M in H1'20A, exceeding full year FY'19A bookings
- Long-term customer contracts and designed-in technology provide strong revenue visibility
- High switching costs and strong customer relationships



### **High Profitability**

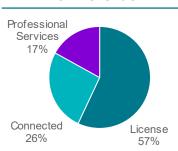
High margin business drives strong operating leverage

### **Robust and Diversified** Revenue **Streams**

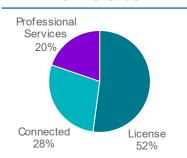
**Financial** 

**Pillars** 





### H1'20A Revenue Mix



### License Revenue

 Revenue recognized on unit shipment or on prepayments

### **Connected Revenue**

 Deferred revenue recorded, amortized to revenue over duration of service contract

### **Professional Services Revenue**

 Revenue recognized on percentage of completion

(1) These figures are estimates and based on existing customer contracts and management estimates about future vehicle shipments, and the revenue we actually recognize from our backlog is subject to several factors, including the number and timing of vehicles our customers ship, potential terminations or changes in scope of customer contracts and currency fluctuations.



## 5 Q2 FY20 Achievements Builds on FY19 Momentum

### **Strong Q2 Results and Record Bookings**





## 5 Q2 FY20 Achievements Builds on FY19 Momentum (cont'd)

(\$ in millions)	Q2FY20 (ASC 606)	Q2FY19 (ASC 606)	YoY
License:	\$44.6M	\$39.3M	+13%
Variable	\$28.2M	\$30.6M	-8%
Prepay	\$16.4M	\$8.7M	+88%
Connected Services:	\$23.1M	\$18.9M	+23%
Legacy	\$15.4M	\$14.1M	+10%
New	\$7.7M	\$4.8M	+61%
Professional Services	\$18.7M	\$12.1M	+55%
Total Revenue:	\$86.5M	\$70.3M	+23%



## 5 Cerence Has Significant Available Liquidity

### **Proactive Measures to Adjust Business for COVID-19 Impact**

- Reduction of contractors
- Workforce reduction of about 5%
- Lowering of planned CapEx spend
- Executive team pay reductions
- Additional miscellaneous expense reductions
- Result: \$12M second half op-ex savings and \$8M of CapEx savings

### **Pro Forma Capitalization for \$150M Convertible Offering**

The Convertible Note offering along with the proceeds of additional bank capital that the company intends to raise shortly following the offering will be used to refinance the company's current debt facilities generating significant interest expense savings and improving financial flexibility

(\$ in millions)	As of March 31, 2020	Pro-Forma <sup>1</sup>	
Cash & Equivalents	\$95.6M	\$95.6M	
Term Loan B <sup>2</sup>	\$268M	\$118M	
Convertible Senior Notes		\$150M	
Leverage Ratio <sup>3</sup>	2.0x	2.0x	
Secured Leverage Ratio <sup>4</sup>	2.0x	0.6x	

Note: Pro-Forma calculations exclude fees and transaction expenses

- PF for \$150M convertible notes offering
- Includes unamortized issuance cost and discount of \$20.2M at March 31, 2020
- Leverage ratio calculation defined as (Total Debt minus \$50M of unrestricted cash)/(Trailing 12-month Adjusted EBITDA)
- 4. Secured Leverage ratio calculation defined as (Total Secured Debt minus \$50M of unrestricted cash)/(Trailing 12-month Adjusted EBITDA)



# Debt Refinancing Expected to Drive Significant Savings 52% Cash Savings and 16% non-GAAP EPS accretion

in millions except EPS	TLB Actual 6-month YTD	Convert/TLA Proforma 6-month YTD	Savings 6-month YTD	Savings annualized	% Savings
Cash interest expense	\$ 10.9	\$ 5.2	\$ 5.7	\$11.3	52% ←
Non-cash interest expense	<u>\$ 2.6</u>	<u>\$ 0.6</u>	<u>\$ 2.0</u>	<u>\$ 4.0</u>	<u>75%</u>
Total interest expense	\$ 13.5	\$ 5.8	\$ 7.7	\$15.3	57%
	TLB Actual 6-month YTD	Convert/TLA Proforma 6-month YTD	Accretion 6-month YTD	Accretion annualized	% Accretion
GAAP net income	\$ 0.7	\$6.6	\$5.8	\$11.6	794%
GAAP EPS	\$ 0.02	\$0.18	\$0.16	\$0.32	794%
Non-GAAP net income	\$ 26.5	\$30.6	\$4.1	\$8.3	16%
Non-GAAP EPS	\$ 0.72	\$0.83	\$0.11	\$0.23	16%

© 2020 Cerence Inc.

erence" 🕕

<sup>1.</sup> Expected savings subject to successful completion of Term Loan A agreement.

<sup>2.</sup> GAAP and non-GAAP net income and EPS are tax adjusted.

## Appendix

